



GES AUTOMOTIVE PRODUCT PORTFOLIO

GES's synergetic Automotive Product Portfolio holistically supports design, development and debugging of High Performing Mission and Safety Critical Automotive Solutions.




Computer Vision Functional Safety Driver Monitoring Static Code Analysis SPC5xxx/NXP MPX5xx NXP S32K EV Test Solutions SafeTPack

Safety RTOS SIL D Solutions **Model Based Design Tools** LV 123, LV 124, LV 148

UTIONS CAN/CAN-FD HYPERVISOR **SOL**

TriCore Aurix Automotive Stacks JTAG Debuggers High Speed Data Acquisition MCAL ISO 26262 ADAS











































Multi-Core Multi-Architecture



COMPILER BUILD TOOL

QKIT



PXROS-HR RFAL-TIME OS



TOOL QUALIFICATION CONSULTING & SUPPORT





Automotive Development Platform

- AURIX TC4xx, TC3xx, AURIX TC2xx and TriCore TC1xx Variants, C compilers for HSM , Compilers for GTM/MCS, Assembler for GTM
- NXP S32Z and S32E Processor Families
- STMicroelectronics SPC56x, SPC57x, SPC58xPower Architecture
- NXP Qorivva MPC56xx, MPC57xx, MPC58xx

Compiler ASIL D Qualified

- Toolkit Qualification ISO26262 ASIL D,IEC 61508 SIL4,EN 50128 SIL4
- PXROS-HR SIL-3 Certified Micro **Kernel RTOS**
- Advanced Multi-Core C/C++ Compiler with Multi-Architecture Support

- Industry Shortest (Compile-Link) **Build Times**
- Commercial standard and math libraries (no open source, no viral **GPL** implication)
- Preferred Design House by Infineon & Preferred Compiler Partner by **STMicroelectronics**
 - Infineon and ST AUTOSAR MCAL
- Infineon SafeTLib for AURIX and SafeTPack for **AURIX 2G**
- 3rd Party Debugger Support (Lauterbach Trace32)





FOUNDATIONAL SOFTWARE SOLUTIONS FOR THE MODERN VEHICLE



BlackBerry QNX eases the challenges of building ISO 26262 compliant automotive systems through its solutions

BLACKBERRY QNX

FUNCTIONAL SAFETY SOLUTIONS



OPERATING SYSTEM VEHICLE INSTRUMENT CLUSTERS ADVANCED DRIVER ASSISTANCE HYPERVISOR

SYSTEM SAFETY DETECTION

Provides a reliable RTOS foundation that is pre-certified to the highest level of ISO 26262 - ASIL D Delivers an ISO 26262 ASIL B pre-certified graphics solution Provides a foundation on which to build safe and reliable autonomous

Isolates safety-critical systems from non-safety critical A fault tolerant technique to addre hardware and software errors in safety-critical

BlackBerry QNX's safety solutions mitigate risk of non-compliance and reduce development and certification costs.

QNX OFFERS SAFETY-CERTIFIED AND SECURE SOFTWARE SOLUTIONS TO BUILD AUTOMOTIVE SUBSYSTEMS AND ECUS.



ADAS & AUTOMATED DRIVE

BlackBerry QNX powers advanced driver assistance systems (ADAS) with an OS certified to ISO 26262 ASIL D, as well as frameworks and middleware to enable automated drive features.

Products: QNX OS for Safety, QNX Hypervisor for Safety, QNX® Sensor Framework



DIGITAL COCKPIT

BlackBerry QNX enables digital cockpits that integrate multiple in-car systems while separating safety-critical systems from non-safety critical systems.

Products: QNX Hypervisor, QNX Hypervisor for Safety, QNX® Advanced Virtualization Frameworks, QNX® Acoustics Management Platform, QNX® Sensor Framework, QNX® Multimedia Suite, QNX® Speech Framework, QNX® SDK for Smartphone Connectivity



INSTRUMENT CLUSTERS

BlackBerry QNX offers a reliable, functionally safe solution for digital instrument clusters. Its one-of-a-kind ISO 26262 ASIL B pre-certified graphics solution and ISO 26262 ASIL D pre-certified RTOS

Products: QNX® Graphics for Safety, QNX OS for Safety



INFOTAINMENT

BlackBerry QNX offers market-leading technologies for the development of connected, safe and secure infotainment systems.

Products: QNX Acoustics Management Platform, QNX Sensor Framework, QNX Multimedia Suite, QNX Speech Framework, QNX SDK for Smartphone Connectivity





Run. Test. Drive. TPT

TPT

The best way to test embedded software

Testing ASCET models

TPT supports **fully automated** ASCET model testing for both, **physical models and implementation models**. Automatic test harness generation for module and integration testing with many features allows very efficient tests, even for large-scale control software.

Testing C code

C/C++ code can be tested using TPT on every Windows PC. TPT can handle many C/C++ modules in parallel. It automatically analyses your C/C++ code interfaces, creates function & variable stubs, generates a test harness and much more.

PiL testing

TPT has a close integration with TRACE32 (Lauterbach) and UDE (PLS). Automated fine grained control of the underlying debugger allows access to all software variables and functions as well as control flow manipulation.

Vehicle testing

During vehicle test drives, TPT assists the driver with automated driving instructions, permanent monitoring of test goals, parameter application, and data recording. With TPT, vehicle testing becomes easy, effective and reproducible.

Testing Simulink models

Testing Simulink or TargetLink models with TPT is very easy and powerful. No matter if MiL or SiL. No matter if 2 or 2000 signals. No matter if unit or integration model. No matter if busses, triggered subsystems, model referencing, AUTOSAR, ... TPT masters them all.

Assessment of tests and reporting

TPT supports **fully automated assessment** & documentation of test results. It is a really powerful feature of TPT that supports all kinds of assessments, from very simple to highly complex ones.

TPT test design and test generation

TPT was made for testing signal-oriented systems. Test case design with TPT is powerful, easy to handle and easy to maintain. Additionally, TPT comes with smart automatic test generation tools.

Requirements based testing

In TPT, requirements can be linked to test cases and reported along with the tests, including coverage analysis. Seamless traceability and impact analysis assist the tester during the whole development life cycle.

HiL testing

Use TPT for HiL test automation independently of your HiL vendor. TPT supports many HiL systems off-the-shelf, including dSPACE HiL, Concurrent iHawk, Vector CANoe, NI Veristand, and all ASAM XiL HiL systems.

Dashboard

Complex test cases are often hard to understand if you only look at the signals. The TPT dashboard allows intuitive visualization of complex states and data. The tester can also interactively change, validate, and record tests. Its usage is extremely simple.

Testing safety systems

Safety standard directives can be satisfied while testing with TPT up to the highest safety level. Relevant standards, such as ISO26262, are supported. The TPT tool qualification is certified by TÜV.

Testing AUTOSAR

TPT simplifies AUTOSAR application software component testing. Test setup is lean and easy with automatic test RTE generation. All common kinds of AUTOSAR interfaces, ports, data types, scheduling can be tested with TPT on every PC.





Testwell CTC++ Code Coverage

Code Coverage compliant to highest safety requirements

Testwell CTC++ is a powerful and easy-to-use code coverage analyser proving which structures of your code have been tested. The tool provides all coverage levels required by industrial safety standards



Easy to use

- Generic build integration
- Excellent performance
- Integration in IDEs
- ▶ Modular architecture for full integrability



Language support

- ▶ Native languages: C and C++
- Add-Ons for Java and C#



Embedded Software

- Very small memory consumption
- ▶ Testing on every target
- ▶ With any cross-compiler
- Adaptable runtime



✓ -

Coverage Levels

- Statement Coverage
- Function Coverage
- Decision Coverage/Branch Coverage
- Condition Coverage
- Modified Condition/Decision Coverage (MC/DC)
- Multicondition Coverage (MCC)

- 🗸

Desktop Applications

- Small impact on build performance
- Scalable for large projects
- Compiler independent
- Runtime for Windows, Linux, macOS

Qualification-Kit

Simplify all certification processes of your projects by using the Qualification Kit for Testwell CTC++. The following standards are supported by the Testwell CTC++ Qualification Kit:

- ▶ DO-178C / ED-12C Software Considerations in Airborne Systems and Equipment Certification
- ► IEC 61508 Functional Safety of Electrical/Electronic Programmable Electronic Safety-related Systems
- EN 50128
 Railway applications Communication, signaling and processing systems
- ► ISO 26262 Road vehicles - Functional safety
- ► IEC 60880 Nuclear Power

Qualification Kit for Standards: DO-178C - IEC 61508 - EN 50128 - ISO 26262-IEC 60880







MOST COMPREHENSIVE PROGRAMMABLE POWER SOLUTIONS

The EA-10000 series includes more than 180 devices: programmable DC power supplies EA-PS & EA-PSI, bidirectional DC power supplies EA-PSB, & regenerative electronic DC loads EA-ELR.

All series come in power form factors of 2U, 3U and 4U



EA-PSB 10000 2U

- 1.5 kW and 3 kW
- Up to 750Vdc & up to 120 Adc
- Parallel up to 192 kW



ELR 10000 4U

- Power 30 kW
- 0 80 V up to 0 2000 V
- 0 40 A up to 0 1000 A

EA-PSB 10000 4U

- 15 kW to 30 kW
- Up to 2,000Vdc
- Parallel up to 1.92 MW



EA Advantages

- Autoranging
- Power Density
- Battery simulation
- Arbitrary waveform and function generator
- Low EMC
- Output voltage up to 2000V
- Plug and play paralleling up to 2MW
- High efficiency up to 96%
- Battery and fuel cell test functions



Programmable DC Power Supplies

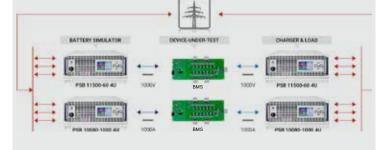


Programmable DC Electronic Loads (Conventional and regenerative)

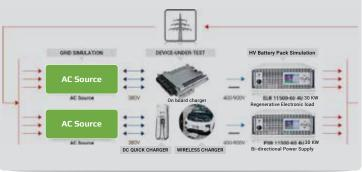


Electric Vehicles Testing Solutions

Battery Management Test Solutions



Testing On Board Chargers & DC Charging Stations



Automotive Test Standards

- LV 123
- ISO 16750-2
- VW 80300



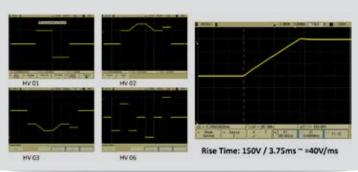




VOLKSWAGEN

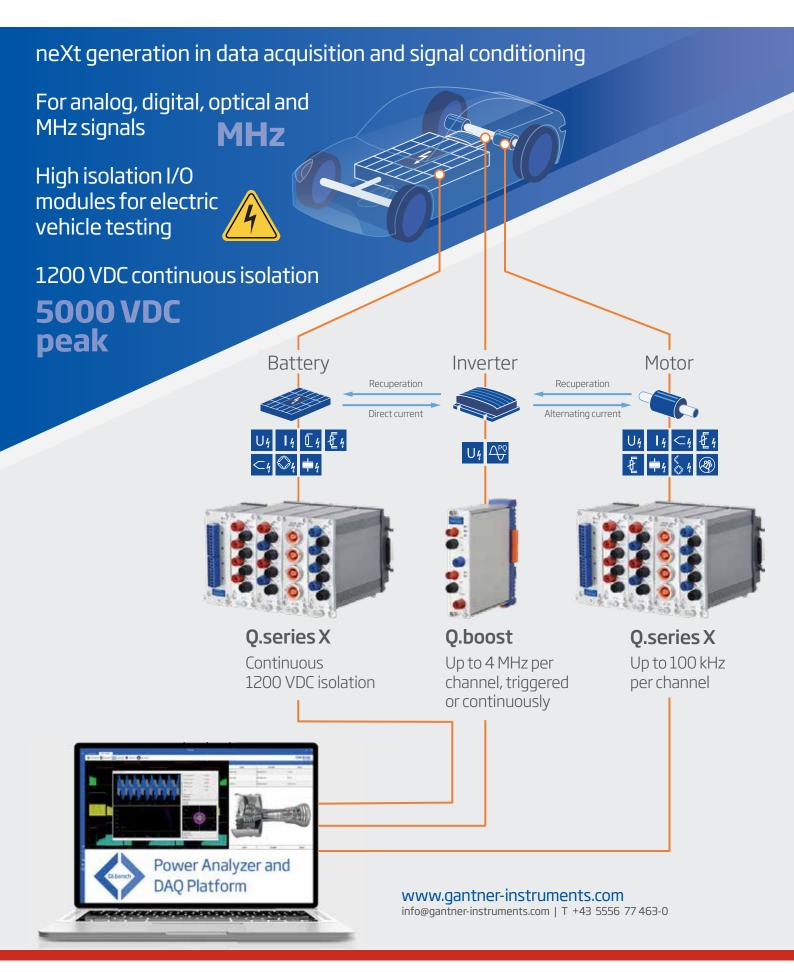


- Integrated function generator provides the ability to create non -linear voltage and current waveforms in both Source & Sink mode.
- VW 80300 requires high voltage transient testing.
- Transients required to be 20V/msec for 450Vdc based hardware and 40V/msec for 900Vdc based hardware.
- Function generator allows users to program customizable transients.













Aukua MGA2510

Automotive Ethernet





Inline Packet Capture and Protocol Analyzer

Aukua MGA2510 All-In-One Automotive Ethernet Test System Traffic Generator and Analyzer

Network Impairment

Emulator

APPLICATION HIGHLIGHTS

TRAFFIC GENERATION

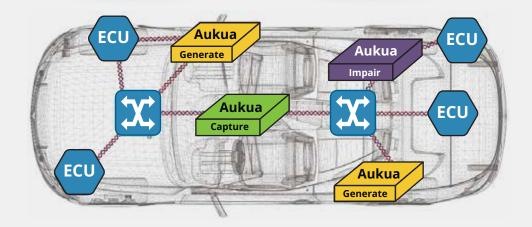
- Bit error rate testing (BERT) for integrity validation
- Latency characterization of automotive devices, components, and applications
- Throughput performance testing
- Functional testing
- Media conversion: BASE-T <--> BASE-T1

PACKET CAPTURE / PROTOCOL ANALYSIS

- Layer 1 and Layer 2 visibility with PCS and MAC layer capture (at line rate)
- Layer 1 Layer 7 protocol filters and triggers
- Latency monitoring of automotive application traffic flows
- Event timing correlation and analysis
- Real-time stats and graphical analysis
- Media conversion: BASE-T <--> BASE-T1

DELAY / IMPAIRMENT EMULATION

- Inject delay and impairments inline
- Real-world performance validation
- Negative and functional testing
- Reproduce production environments for more effective troubleshooting
- Media conversion: BASE-T <--> BASE-T1









Automated testing for safety and efficiency



Automotive Breaker Modules

Automate hot-plug, dual redundancy and fault injection testing for automotive links



The Automotive Multi-Protocol Breaker

A versatile standalone tool, inject faults and view traffic from I2C up to 1000Base-T1 links



RJ-45 CABLE MODULE

Inject physical layer fault into LAN cables up to 10GBase-T



SFP+ Cable Module

Quarch can provide fault injection modules for the latest SFP28 and PCIe links

Automotive power analysis

Capture long term high resolution data from across the vehicle



The 2-channel Power Analysis Module

Capture multiple power rails along with digital signals for easy debugging



3-phase Pawer Analysis Module (PAM)

Quarch supports power analysis from a single IC, all the way to high power 3-phase mains, all with simple automation and powerful analysis tools

Physical Layer Switches

Automatically and remotely configure paths between multiple USB devices. Ideal for qualifying multiple USB devices auickly"







Monitoring



Software



Alerts

WDrive

Recognition

We've got you covered

- Prevent road accidents
- Reduce vehicle downtime
- **U** Lower insurance costs
- Maximize fleet productivity
- Save lives



Install



EDGE COMPUTING

NVIDIA Jetson AGX Xavier

NVIDIA JETSON AGX XAVIER

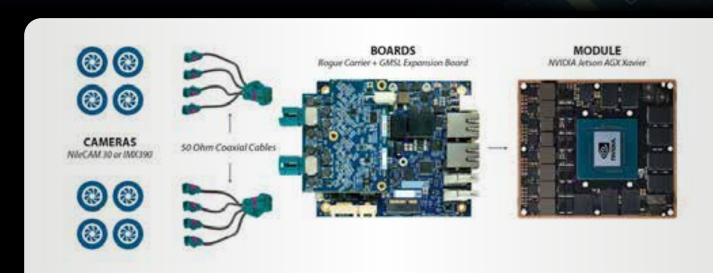
The AI Platform for Autonomous Machines

TRANSFORMING INDUSTRIES WITH AI





Get your autonomous vehicle application on the road with an integrated NVIDIA Jetson AGX Xavier and GMSL solution



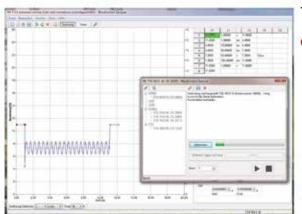


DC and Arbitrary Power Supplies Arbitrary & Function Generators 4-Quadrant and Broadband Amplifiers Special Instruments

Comprehensive Test Bench For Automotive Testing

TOELLNER offers flexible solutions for on-board network simulation and testing of components, e.g. for the automotive and avionics industries. The Software WaveControl provides waveforms and controls the TOELLNER system components at the test station, which can be individually tailored to your requirements. Using a DAQ-Card, any signal waveform can be provided with Arbitrary Power Supplies or 4-Quadrant Amplifiers with outputs from 160 W to 5200 W. For fast interruptions, TOELLNER offers electronic switches with switching times below 500 ns.

WaveControl Software includes a comprehensive library of waveforms supporting these standardized automotive industry tests:



The Software WaveControl provides

- Extensive Waveform Libraries for Normative Tests, e.g.
 - LV 124, LV 148
 - VDA 320
 - VW 80000-1
 - VW 82148
 - GMW 3172
 - MBN 10615
 - ISO 16750-2
 - BMW GS 95024-2-1
 - BMW GS 95026
- Import & Export of recorded Data
- Visual Generation of individual Waveforms
- Sequence Controlling and Timing
- Electronic Switch for short interruptions up to 60V / 100A; tr / tf < 500 ns
- 4-Quadrant-Power-Supply up to ± 100 V / ± 40A; > 100 kHz, 320W / 1kW, modularly expandable up to 6.4 kW / 20 kW
- Arbitrary Power Supply up to 100 V / 320 A, AC-superimposition up to 70 kHz, 320 W / 1 kW up to 5.2 kW / 16 kW
- Software to create arbitrary waveforms, an extensive library of normative waveforms included
- All instruments can also be used individually





THE NEXT GENERATION OF 2-IN-1 HIGH PRECISION POWER MONITORING HARDWARE AND BENCHTOP POWER SUPPLY IS HERE

Eliminate the need to buy a separate power supply and power monitoring device. Save space and test setup cost using the highly scalable solution of Monsoon High Voltage Power Monitor (HVPM).



BRIEF SPECIFICATIONS

- Size: 8 in x 6 in x 2 in (20 cm x 15 cm x 5 cm)
- Weight: 1.1 lb (0.5kg)
- Input power 115V to 240V, 47-63Hz
- Main channel 0.8V to 13.5V range
- USB channel 2.1V to 5.4V
- Aux channel input 0.5V to 13V
- UL, CE, FCC certified

TYPICAL USE CASES

- Smartphones, Tablets or Laptops
- Smartphone Apps
- Internet of Things (IoT) Devices, Medical Devices
- USB Devices
- Automotive Sub-circuits
- Prototype Designs
- Power measurement of Arduinos, Raspberry Pi and Microcontrollers
- Burn in testing

WHAT'S INCLUDED?

- High Voltage Power Monitor (HVPM)
- Power supply
- 2 alligator clips
- 2 USB cables
- Information card with links to PowerTool software and support documentation





Embedded development tools by SEGGER



Debug & Trace probes



Software Tools



Embedded Software



Production Tools









J-Link PLUS



Empowering Electronics Manufacturers

Whatever the task, whatever the environment. Everything is faster and with Vision Engineering's ergonomic microscopes.







Mantis



3D view



Mag range



Ergonomic



Long working distance



Wear glasses



Competitively priced



Optical



Accurate

DRV-Z1



3D view



Mag range



Ergonomic



Long working distance



Wear glasses



Dimension Two Software



Remote Viewing



Industry 4.0

Lynx EVO



3D view



Mag range



Ergonomic



Long working distance



Wear glasses



HD camera



Record video




Dimension One Software





Leading provider of hardware, software, and services for automotive and industrial communication with emphasis on the fieldbuses CAN & LIN.

Support for Automotive APIs







CAN/CAN FD/LIN Interfaces

- Single, dual and six Channels Interfaces for classical CAN/CAN FD/LIN/J1939 etc protocols.
- Complies with CAN specifications 2.0 A/B and FD
- CAN/CAN FD bit rates for the data field (64 bytes max.) from 25 kbit/s up to 12 Mbit/s
- LIN interfaces are compliant with all LIN specifications (up to version 2.2) and can be used as a LIN master or slave.

CAN Analyser: PCAN Explorer6

- Cost effective, life time tool no AMC
- Recording and playback of CAN/CAN FD /JA939 traffic
- Create your own database
- Import/Export exsting .DBC & .ARXML file formats
- Automation with macros or VBScript
- Plotter, Instruments Panel analysis support for CAN/CAN FD and J1939 protocols

Diagnostic Tools: PCAN-Diag FD

- Measurement of CAN bit rate, bus load, termination, voltage level and CAN/CAN FD /J1939 data without PC
- Built in oscilloscope & supports sample rate of 100MHZ
- Load .DBC/ARXML file formats
- Built in memory card upto 3GB
- Connectors : USB, HDMI, DB9
- Operated via battery & external power supply



GOPALAM EMBEDDED SYSTEMS

www.embeddedsingapore.com

Gopalam Embedded Systems Pte Ltd

2 Kallang Ave., # 09-21, CT Hub, Singapore - 339407

Tel: (+65) 6295 1646 | H/P: (+65) 9184 7992/9649 7444

Email: sales@embeddedsingapore.com Web: www.embeddedsingapore.com